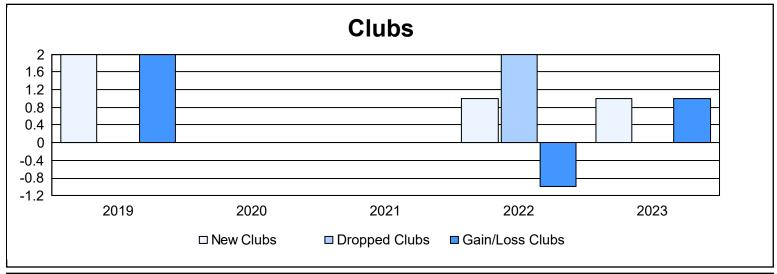
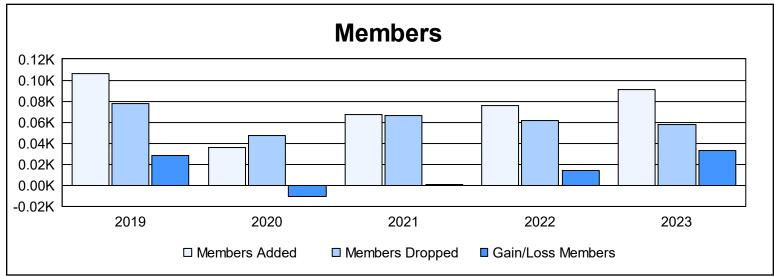
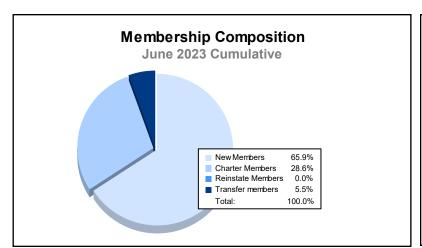
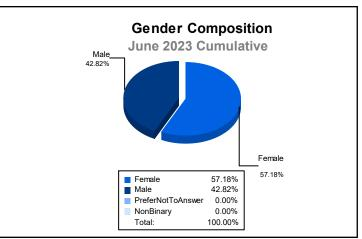
District 63 As of June 2023 Cumulative

Year	New Clubs	Dropped Clubs	Gain/ Loss Clubs	New Members	Charter Members	Reinstate Members	Transfer Members	Total Member Added	Total Members Dropped	Gain/ Loss Members
2018-2019	2	0	2	57	46	2	1	106	78	28
2019-2020	0	0	0	29	2	3	2	36	47	-11
2020-2021	0	0	0	63	1	1	2	67	66	1
2021-2022	1	2	-1	45	22	0	9	76	62	14
2022-2023	1	0	1	60	26	0	5	91	58	33
Average	1	0	0	51	19	1	4	75	62	13









MBR0065 Page 2 of 2 5/10/2024 0:27:11PM